

## **Series H7 Ball Valve**

**Three-Piece High Pressure Ball Valve** Sizes 1/2" ~ 2"

The SVF Series H7 Standard Port, high pressure ball valve is designed to meet applications up to 6000 psi. Available in Carbon or Stainless Steel, the H7 adds safety and reliability to high pressure systems and applications in Offshore, Oil & Gas, Petrochemical, Power, CNG and Refining.

#### **SERIES H7 DESIGN FEATURES**

- √ High pressure to 6000 psi
- ✓ Live-loaded stem packing ensures seal-tight pressure containment even under thermal cycling
- Three-piece "swing out" design offers easy access for in-line maintenance
- ✓ Standard seat material is Delrin®
- ✓ Blowout proof stem adds safety & reliability
- ✓ Stainless Steel fasteners and handle
- ✓ SAE Threaded Ends available (SAE Specification) J1926) \* \* Available in Valve Sizès 1/2", 3/4" and 1"
- √ Compression Male Fittings (CM0) and Compression Nut & Double Ferrule (BLO) Ends available\* \* \*Availàblé in sizes 3/4" and 1"

### **MATERIALS OF CONSTRUCTION**


ITEM #	DESCRIPTION	MATERIALS SPECIFICATIONS
1	Body	Carbon Steel (A105), Carbon Steel (ASTM A216 - WCB), 316 Stainless Steel (ASTM A351- CF8M), 316L Stainless Steel (ASTM A479)
2	End Connector	Carbon Steel (A105), Carbon Steel (ASTM A216 - WCB), 316L Stainless Steel (ASTM A479) 316L Stainless Steel (ASTM A351- CF3M)
3	Ball	Stainless Steel 17-4 pH (ASTM A564 - 630) Sizes 1/2", 3/4" & 1" 316 Stainless Steel (ASTM A351- CF8M) Sizes 1-1/2" & 2"
4	Stem	Stainless Steel 17-4 ph (ASTM A564 - 630)
5	Seat	Delrin®, PEEK
6	Body Seal	Buna "N", Viton <sup>®</sup> , EPDM
7	Stem Seal	Buna "N", Viton <sup>®</sup> , EPDM

What do you need today?™

lean*FLOW*...







#### **SERIES H7 NFPA-52 COMPLIANCE**

SVF Series H7 Ball Valves have been third party pressure tested to 4X according to NFPA-52

Contact SVF for specific applications







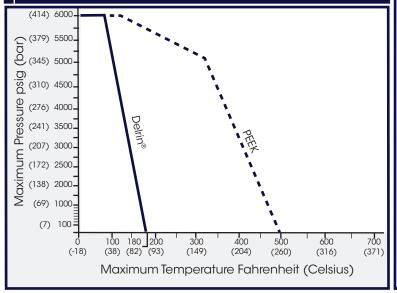
# **Series H7 Ball Valve**

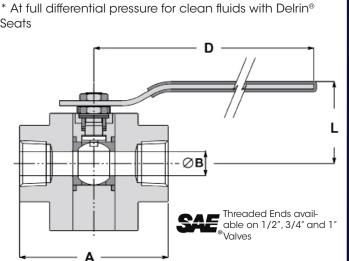
Three-Piece High Pressure Ball Valve Sizes 1/2" ~ 2"

## DIMENSIONS, WEIGHT, CV, TORQUE

Size	А		В		D		L		Weight		Cv	Torque*	
	in.	mm	in.	mm	in.	mm	in.	mm	lbs	kg	CV	in-lbf	Nm
1/2″	2.79	71	0.44	11	5.00	127	1.81	46	3.5	1.6	8	60	7
3/4″	3.42	87	0.56	14	5.00	127	1.89	48	5.3	2.4	12	200	23
]"	4.01	102	0.81	21	5.98	152	2.40	61	9.9	4.5	32	300	34
1-1/2″	5.03	128	1.25	32	10.98	279	3.19	81	20.9	9.5	80	550	62
2″	5.64	143	1.50	38	10.98	279	3.31	84	28.9	13.1	104	1100	124

### H7 - PRESSURE/TEMPERATURE CHART





## **HOW TO ORDER SERIES H7 BALL VALVES**

Please refer to the next page for our comprehensive How to Order Guide for Series H7 Ball Valves.



# **Series H7 Ball Valve**

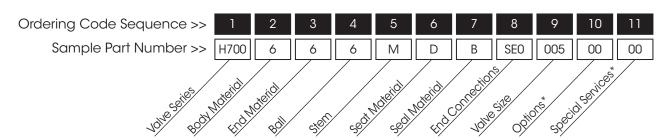
Three-Piece High Pressure Ball Valve Sizes 1/2" ~ 2"

#### —Ordering Code Sequence (Columns 1 thru 11)

1	2	3	4	5	6
SERIES	BODY	ENDS	BALL	STEM	SEAT MATERIAL
H700	4 = Carbon Steel ASTM A216 WCB or ASTM A105 6 = 316 Stainless Steel ASTM A351 CF8M or ASTM A479 316L	4 = Carbon Steel ASTM A216 WCB or ASTM A105  6 = 316L Stainless Steel ASTM A351 CF3M or ASTM A479 316L	6 = 316 Stainless Steel ASTM A351 CF8M Note: Stainless Steel 17-4 pH (ASTM A564 630) used for sizes 1/2", 3/4" & 1"	M = Stainless Steel 17-4 pH ASTM A564 630	D = Delrin** K = PEEK

7	8	9	10	11
BODY SEAL	END CONNECTIONS	VALVE SIZE	OPTIONS*	SPECIAL SERVICES*
B = Buna "N"	SE0 = Threaded Ends (FNPT)	005 = 1/2"	00 = None	00 = None
V = Viton	SW0 = Socket Weld Ends	007 = 3/4"	LK = Locking Device	HC = High Cycle Stem Kit
E = EPDM	SAE = Threaded Ends per SAE Specification J1926	010 = 1"	AD = Anti-Static Device	UH = Vent / Relief Hole <sup>1</sup>
	(1/2",3/4" & 1" Size Valves)	015 = 1-1/2"	AC = Locking Device & Anti-Static Device	
	AAA = Threaded End (FNPT) X Socket Weld End	020 = 2"		
	AAP = Threaded End (SAE)			
	X Socket Weld End (1/2",3/4" & 1" Size Valves)			
	CM0* = Compression Male Fittings*			
	BLO* = Compression Nut and Double Ferrule Ends			
	*Sizes 3/4" and 1" only			





<sup>&</sup>lt;sup>1</sup> Vent Hole is on the upstream side

<sup>\*</sup> Not all Options or Special Services available on all ball valves. Consult SVF for additional information.

<sup>\*\*</sup> Delrin Seats <u>cannot</u> be used for Oxygen Service