

Series FB9 Ball Valves

Three-Piece Fire-Safe Ball Valves Sizes 1/4" ~ 2"

The SVF Series FB9 (Full Port) are high performance, three-piece, fire-safe ball valves certified to the latest API-607 and API-608 standards. These valves satisfy a wide range of industrial applications for processing and handling flammable fluids.

SERIES FB9 DESIGN FEATURES

- ✓ Fire-safe certification to API-607
- ✓ Certified to API-608 to meet the additional design, operational and performance requirements of the Petroleum Refining, Petrochemical Processing and Chemical Processing Industries
- √ Secondary metal back up seat
- ✓ Anti-Static stem device
- Encapsulated body seals to facilitate welding without disassembly
- Live-loaded stem packing ensures seal-tight pressure containment even under thermal cycling
- √ ISO 5211 mounting pad for "Direct Mount"
 actuation
- √ Standard seat material is TFM1600[™]
- ✓ Blowout proof stem adds safety & reliability
- ✓ Class 800

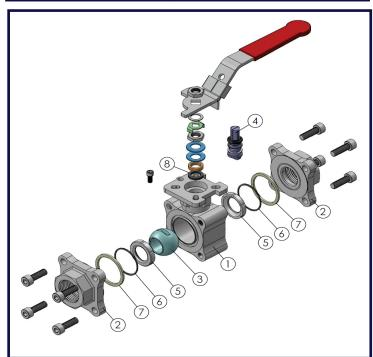
MATERIALS OF CONSTRUCTION

ITEM	DESCRIPTION	MATERIALS SPECIFICATIONS			
1	Body	316 Stainless Steel (ASTM A351-CF8M) Carbon Steel (ASTM A216-WCB)			
2	End Connector	316 Stainless Steel (ASTM A351-CF8M) Carbon Steel (ASTM A216-WCB)			
3	Ball	316 Stainless Steel (ASTM A351-CF8M)			
4	Stem	316 Stainless Steel (ASTM A479)			
5	Seat	TFM1600™			
6	Body Seal	Grafoil®			
7	Body Seal	PTFE			
8	Stem Seal	Grafoil®			

What do you need today?™







FB9 SERIES FOR AUTOMATION

FB9 valves feature direct mounting for pneumatic or electric automation. This feature reduces the cost and additional size and weight of valves requiring a mounting adapter kit.







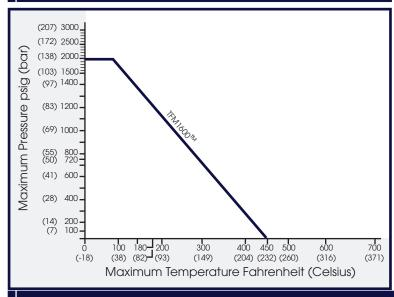


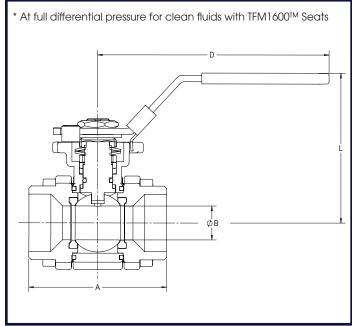
Series FB9 Ball Valves

Three-Piece Fire-Safe Ball Valves Sizes 1/4" ~ 2"

Size	P	۸	Е	3			I		Wei	ight	Cv	Torq	ue*
	in.	mm	in.	mm	in.	mm	in.	mm	lbs	kg		in-lbf	Nm
1/4″	2.95	75	0.43	11	4.41	112	3.10	78	1.7	0.8	12	62	7
3/8″	2.95	75	0.43	11	4.41	112	3.10	78	1.7	0.8	14	62	7
1/2″	2.95	75	0.55	14	4.41	112	3.10	78	1.9	0.9	42	97	11
3/4"	3.15	80	0.79	20	7.32	186	3.50	89	2.9	1.3	73	150	17
1"	3.54	90	0.98	25	7.80	198	3.90	99	4.2	1.9	113	221	25
1-1/4″	4.34	110	1.24	32	7.80	198	4.72	120	6.2	2.8	183	285	32
1-1/2"	4.72	120	1.46	37	7.80	198	4.88	124	9.7	4.4	273	443	50
2″	5.51	140	1.97	50	7.80	198	5.55	141	14.8	6.7	485	575	65

FB9 - PRESSURE/TEMPERATURE CHART





HOW TO ORDER SERIES FB9 BALL VALVES

Please refer to the next page for our comprehensive How to Order Guide for Series FB9 Ball Valves.

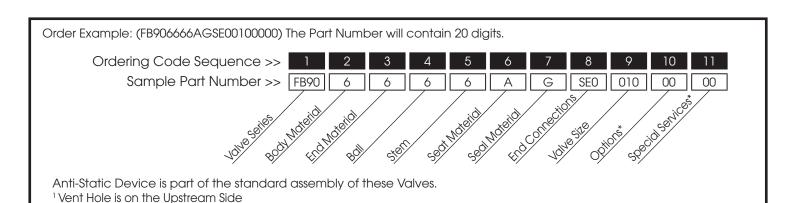


Series FB9 Ball Valves

Three-Piece Fire-Safe Ball Valves Sizes 1/4" ~ 2"

\	Ordering Code Sequence (Columns 1 thru 11)							
]	2	3	4	5	6			
SERIES	BODY	ENDS	BALL	STEM	SEAT MATERIAL			
FB90	4 = Carbon Steel ASTM A216 - WCB 6 = 316 Stainless Steel ASTM A351 - CF8M	4 = Carbon Steel ASTM A216 - WCB 6 = 316 Stainless Steel ASTM A351 - CF8M	6 = 316 Stainless Steel ASTM A351 - CF8M	6 = 316 Stainless Steel ASTM A479	A = TFM1600™			

8	9	10	11
END CONNECTIONS	VALVE SIZE	OPTIONS*	SPECIAL SERVICES*
END CONNECTIONS E0 = Threaded Ends :NPT) W0 = Socket Weld Ends	VALVE SIZE $002 = 1/4"$ $003 = 3/8"$ $005 = 1/2"$ $007 = 3/4"$ $010 = 1"$ $012 = 1-1/4"$ $015 = 1-1/2"$ $020 = 2"$	OPTIONS" 00 = None	OO = None XC = Oxygen Cleaned SF = Degreased (Silicone Free) UH = Vent/Relief Hole AE = Oxygen Cleaned & Vent/Relief Hole AK = Degreased & Vent Hole
=[END CONNECTIONS 0 = Threaded Ends NPT)	NPT) O = Threaded Ends NPT) O = Socket Weld Ends O05 = 1/2" O07 = 3/4" O10 = 1" O12 = 1-1/4"	NPT) VALVE SIZE O = Threaded Ends NPT) 002 = 1/4" 003 = 3/8" 005 = 1/2" 007 = 3/4" 010 = 1" 012 = 1-1/4" 015 = 1-1/2"



* Not all Options or Special Services available on all ball valves. Consult SVF for additional information.